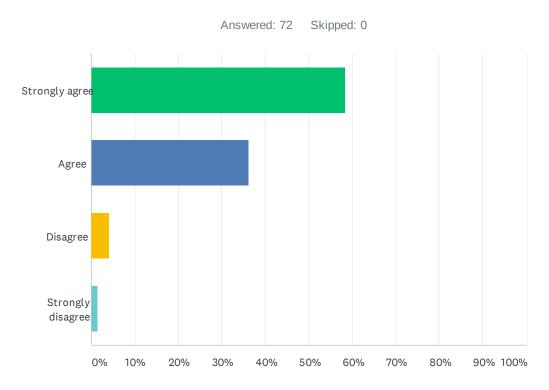
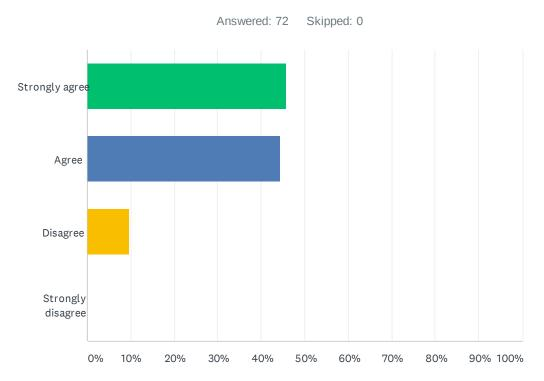
Q1 Staff in the office consistently make me feel welcome and provide the information that I need.



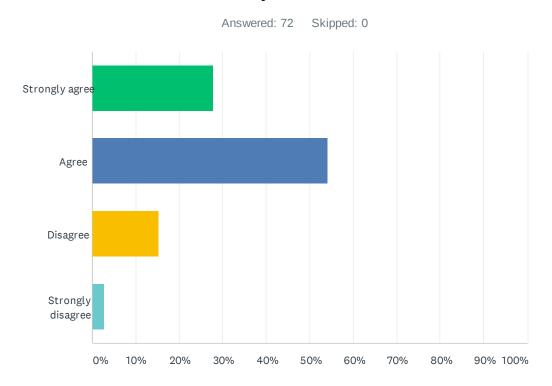
ANSWER CHOICES	RESPONSES	
Strongly agree	58.33%	42
Agree	36.11%	26
Disagree	4.17%	3
Strongly disagree	1.39%	1
TOTAL		72

Q2 Despite lockdown, there have been opportunities for me to be involved with school events and support my child's learning.



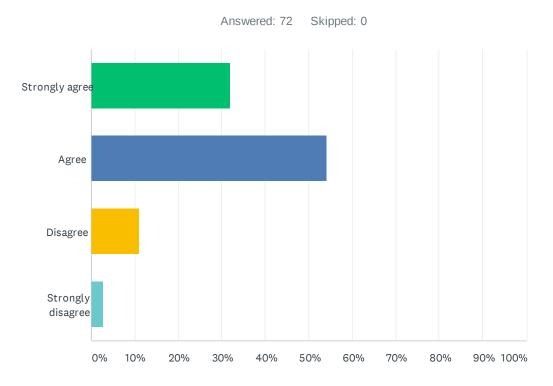
ANSWER CHOICES	RESPONSES	
Strongly agree	45.83%	33
Agree	44.44%	32
Disagree	9.72%	7
Strongly disagree	0.00%	0
TOTAL		72

Q3 I understand and am well informed about my child's progress and the various ways it is recorded.



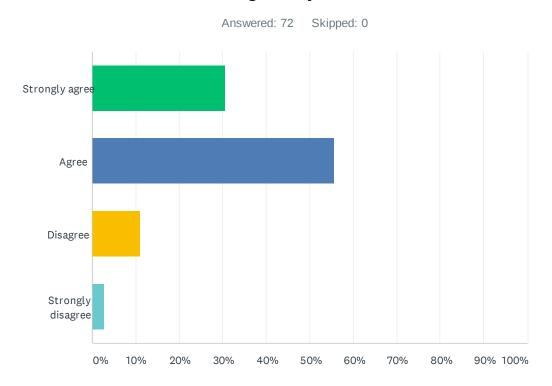
ANSWER CHOICES	RESPONSES	
Strongly agree	27.78%	20
Agree	54.17%	39
Disagree	15.28%	11
Strongly disagree	2.78%	2
TOTAL		72

Q4 The end of year report tells me what I need to know.



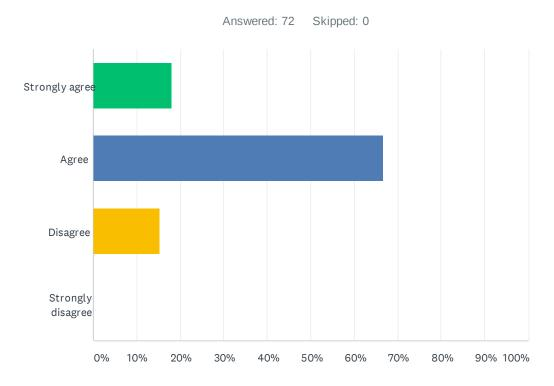
ANSWER CHOICES	RESPONSES	
Strongly agree	31.94%	23
Agree	54.17%	39
Disagree	11.11%	8
Strongly disagree	2.78%	2
TOTAL		72

Q5 The number grades and targets on the reports support my growing understanding of my child's needs.



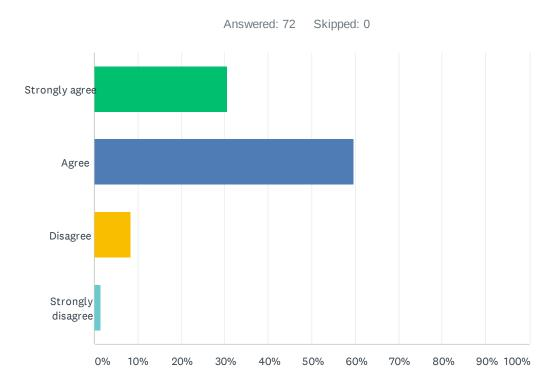
ANSWER CHOICES	RESPONSES	
Strongly agree	30.56%	22
Agree	55.56%	40
Disagree	11.11%	8
Strongly disagree	2.78%	2
TOTAL		72

Q6 I feel well informed about the curriculum my child is being taught.



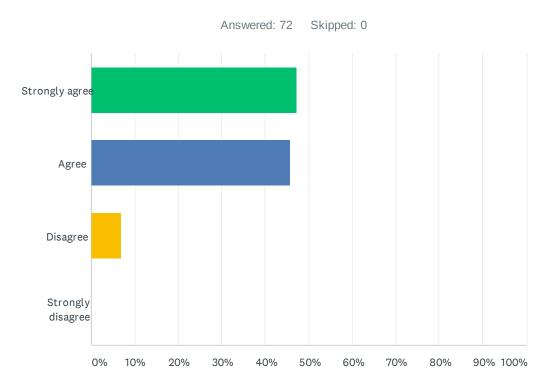
ANSWER CHOICES	RESPONSES	
Strongly agree	18.06%	13
Agree	66.67%	48
Disagree	15.28%	11
Strongly disagree	0.00%	0
TOTAL		72

Q7 The curriculum is broad, interesting and relevant to the world around us.



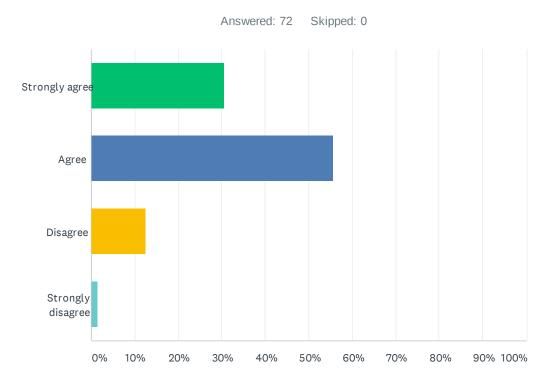
ANSWER CHOICES	RESPONSES	
Strongly agree	30.56%	22
Agree	59.72%	43
Disagree	8.33%	6
Strongly disagree	1.39%	1
TOTAL		72

Q8 Newsletters, Twitter, Arbor emails and other letters keep me well informed about school life.



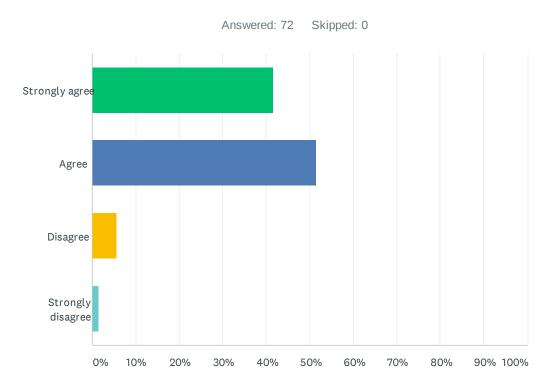
ANSWER CHOICES	RESPONSES	
Strongly agree	47.22%	34
Agree	45.83%	33
Disagree	6.94%	5
Strongly disagree	0.00%	0
TOTAL		72

Q9 My child has someone in school to talk to if they have any worries.



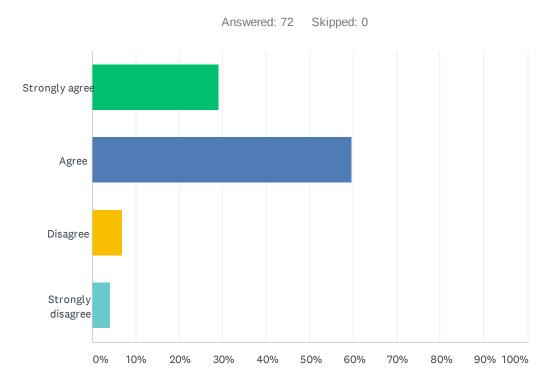
ANSWER CHOICES	RESPONSES	
Strongly agree	30.56%	22
Agree	55.56%	40
Disagree	12.50%	9
Strongly disagree	1.39%	1
TOTAL		72

Q10 Success and achievements, inside and outside school, are celebrated.



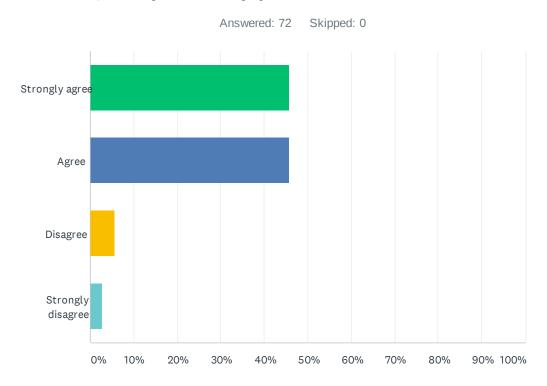
ANSWER CHOICES	RESPONSES	
Strongly agree	41.67%	30
Agree	51.39%	37
Disagree	5.56%	4
Strongly disagree	1.39%	1
TOTAL		72

Q11 The school works to support and improve friendships and promote anti-bullying



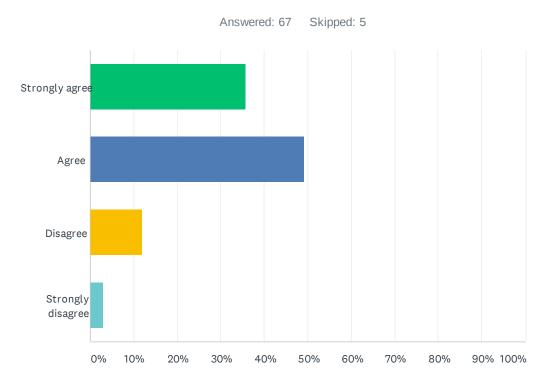
ANSWER CHOICES	RESPONSES	
Strongly agree	29.17%	21
Agree	59.72%	43
Disagree	6.94%	5
Strongly disagree	4.17%	3
TOTAL		72

Q12 My child enjoys break and lunchtime.



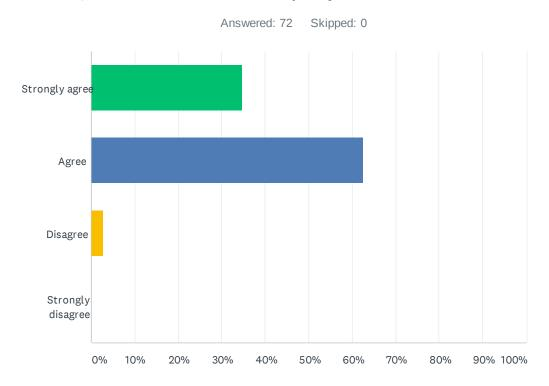
ANSWER CHOICES	RESPONSES	
Strongly agree	45.83%	33
Agree	45.83%	33
Disagree	5.56%	4
Strongly disagree	2.78%	2
TOTAL		72

Q13 I am happy with the lunchtime provider - Fresh Start.



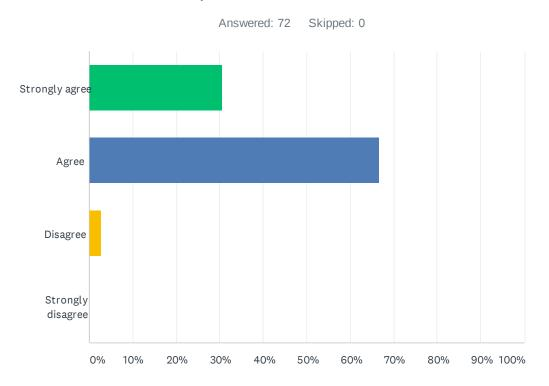
ANSWER CHOICES	RESPONSES	
Strongly agree	35.82%	24
Agree	49.25%	33
Disagree	11.94%	8
Strongly disagree	2.99%	2
TOTAL		67

Q14 I know how to keep my child safe online.



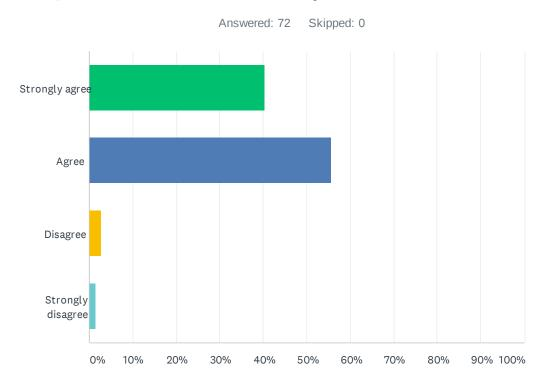
ANSWER CHOICES	RESPONSES	
Strongly agree	34.72%	25
Agree	62.50%	45
Disagree	2.78%	2
Strongly disagree	0.00%	0
TOTAL		72

Q15 The school's website provides me with the information that I need.



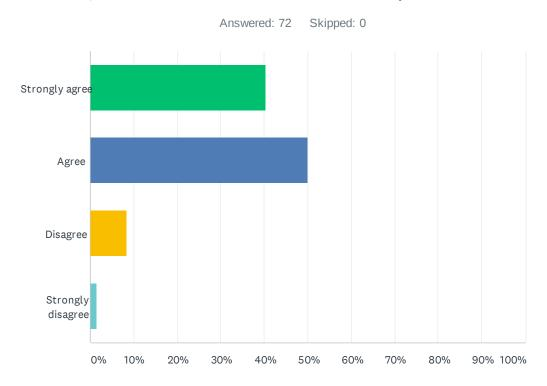
ANSWER CHOICES	RESPONSES	
Strongly agree	30.56%	22
Agree	66.67%	48
Disagree	2.78%	2
Strongly disagree	0.00%	0
TOTAL		72

Q16 The school is clean, tidy and well maintained.



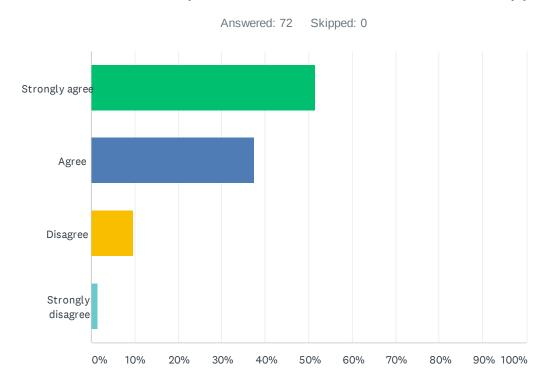
ANSWER CHOICES	RESPONSES	
Strongly agree	40.28%	29
Agree	55.56%	40
Disagree	2.78%	2
Strongly disagree	1.39%	1
TOTAL		72

Q17 School values are clear and promoted.



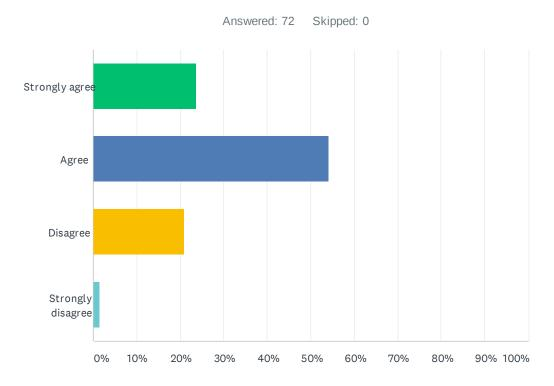
ANSWER CHOICES	RESPONSES	
Strongly agree	40.28%	29
Agree	50.00%	36
Disagree	8.33%	6
Strongly disagree	1.39%	1
TOTAL		72

Q18 The school leadership team are visible, effective and approachable.



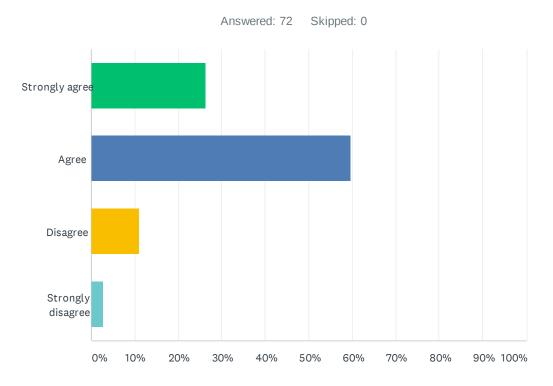
ANSWER CHOICES	RESPONSES	
Strongly agree	51.39%	37
Agree	37.50%	27
Disagree	9.72%	7
Strongly disagree	1.39%	1
TOTAL		72

Q19 understand the role that the governors play at DPS and how they influence my child's education.



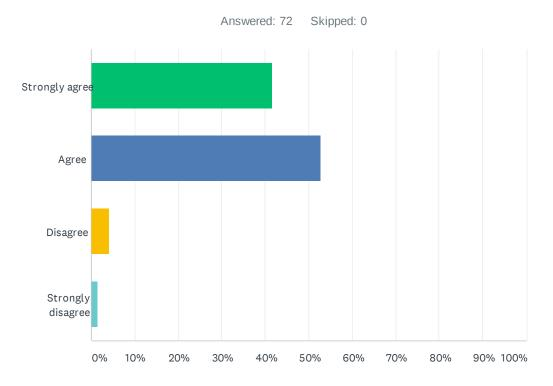
ANSWER CHOICES	RESPONSES	
Strongly agree	23.61%	17
Agree	54.17%	39
Disagree	20.83%	15
Strongly disagree	1.39%	1
TOTAL		72

Q20 I know that I can get in contact with the governors if needed.



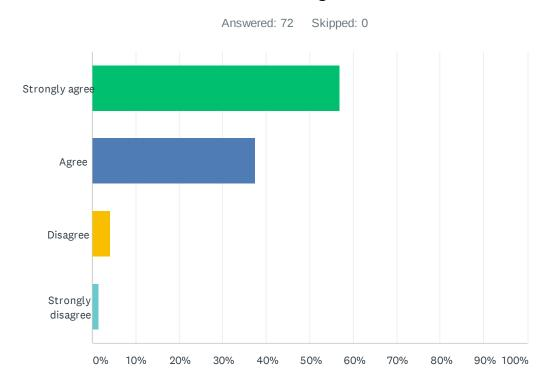
ANSWER CHOICES	RESPONSES	
Strongly agree	26.39%	19
Agree	59.72%	43
Disagree	11.11%	8
Strongly disagree	2.78%	2
TOTAL		72

Q21 I recognise that the PTA work hard to support school life.



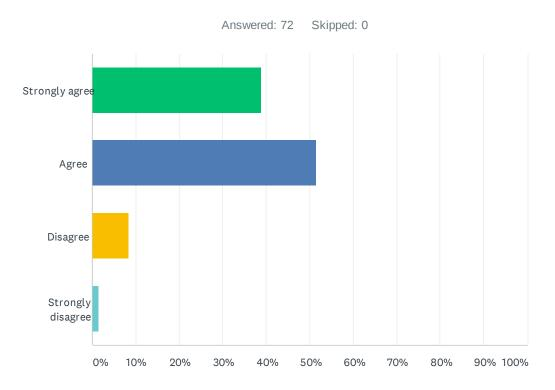
ANSWER CHOICES	RESPONSES	
Strongly agree	41.67%	30
Agree	52.78%	38
Disagree	4.17%	3
Strongly disagree	1.39%	1
TOTAL		72

Q22 Staff treat people with equal care and respect, regardless of gender, race or religion.



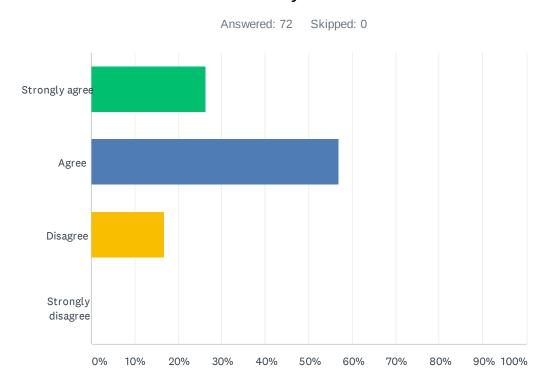
ANSWER CHOICES	RESPONSES	
Strongly agree	56.94%	41
Agree	37.50%	27
Disagree	4.17%	3
Strongly disagree	1.39%	1
TOTAL		72

Q23 The school recognises and supports my child's unique and individual needs.



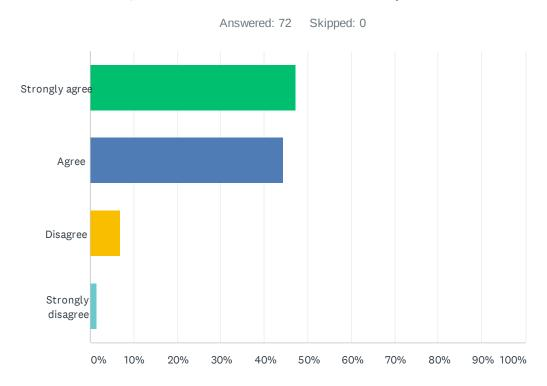
ANSWER CHOICES	RESPONSES	
Strongly agree	38.89%	28
Agree	51.39%	37
Disagree	8.33%	6
Strongly disagree	1.39%	1
TOTAL		72

Q24 Despite the lockdown, my child has the opportunity to get involved in community events.



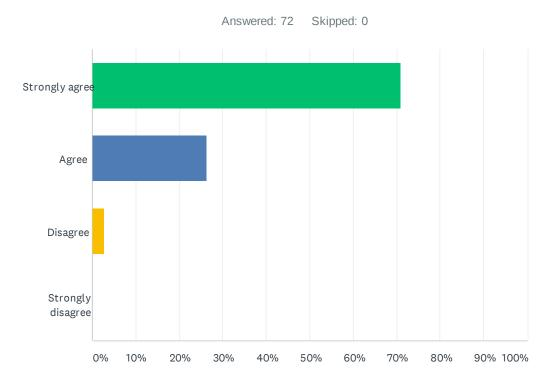
ANSWER CHOICES	RESPONSES	
Strongly agree	26.39%	19
Agree	56.94%	41
Disagree	16.67%	12
Strongly disagree	0.00%	0
TOTAL		72

Q25 The school strives to improve.



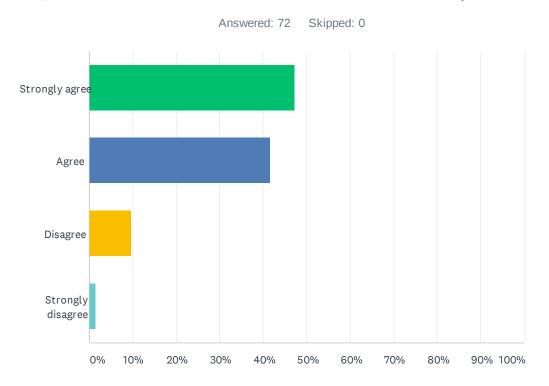
ANSWER CHOICES	RESPONSES	
Strongly agree	47.22%	34
Agree	44.44%	32
Disagree	6.94%	5
Strongly disagree	1.39%	1
TOTAL		72

Q26 Having a school crossing patrol is important.



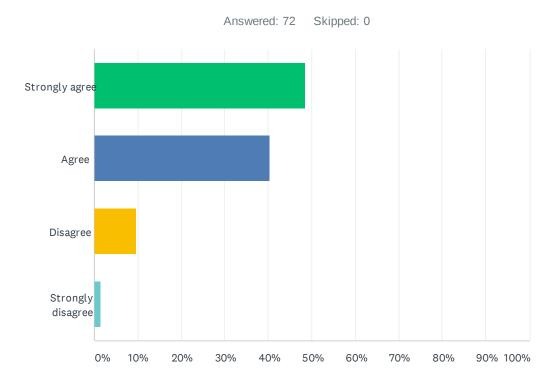
ANSWER CHOICES	RESPONSES	
Strongly agree	70.83%	51
Agree	26.39%	19
Disagree	2.78%	2
Strongly disagree	0.00%	0
TOTAL		72

Q27 I would recommend the school to other parents.



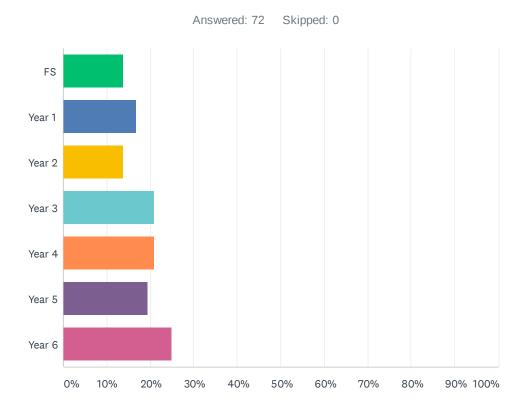
ANSWER CHOICES	RESPONSES	
Strongly agree	47.22%	34
Agree	41.67%	30
Disagree	9.72%	7
Strongly disagree	1.39%	1
TOTAL		72

Q28 Overall, I am happy with my child's experience at school.



ANSWER CHOICES	RESPONSES	
Strongly agree	48.61%	35
Agree	40.28%	29
Disagree	9.72%	7
Strongly disagree	1.39%	1
TOTAL		72

Q29 Which Year Group is your child in (please select all that apply)



ANSWER CHOICES	RESPONSES	
FS	13.89%	10
Year 1	16.67%	12
Year 2	13.89%	10
Year 3	20.83%	15
Year 4	20.83%	15
Year 5	19.44%	14
Year 6	25.00%	18
Total Respondents: 72		

Q30 Please add on any further comments here

Answered: 33 Skipped: 39